Data Sheet

Digital Storage Oscilloscopes

Model 2530B and 2532B



The 2530B and 2532B combine performance and value all in one portable solution. With advanced triggering capabilities, long waveform memory up to 32,000 pts/Ch, and extensive features such as pass/fail limit testing, digital filtering, waveform recorder, and automatic measurements, these oscilloscopes offer powerful tools in a small affordable package.

Maximize productivity with the included EasyScope PC software that lets you easily capture, save, and analyze measurement results. All oscilloscope parameters can be controlled via a PC without the need for programming.

Educators will appreciate the ability to disable the Auto button that would automatically setup the scope to display a signal circumventing the need to know how to set up scope parameters. This is key for teaching waveform measurement fundamentals as if it was an analog oscilloscope.

The 2530B and 2532B are ideal oscilloscopes for applications in education, troubleshooting and debug, service and repair.

Features and Benefits

- 25/40 MHz bandwidth (2530B / 2532B)
- 500 MSa/s sample rate
- Bright 5.7" color display
- Long waveform memory up to 32,000 pts/Ch (when time base is 50 ns or 25 ns and maximum data depth mode is enabled)
- For educators ability to disable the Auto Set button
- Five different math functions Add, Subtract, Multiply, Divide, and FFT
- Versatile triggering capabilities including pulse width, line-selectable video, slope, and alternating trigger
- 32 automatic measurements
- Advanced tools include digital filter with adjustable limits, pass/fail testing, and wave form recorder mode
- 12 different language user interfaces and context sensitive help
- USB host connectivity for remote
 PC control through EasyScope PC software
- USB device port for convenient storing and recalling of waveform data, setups, and screenshots on a USB flash drive





Front panel features

Display 5.7" color display.

Menu On/Off button

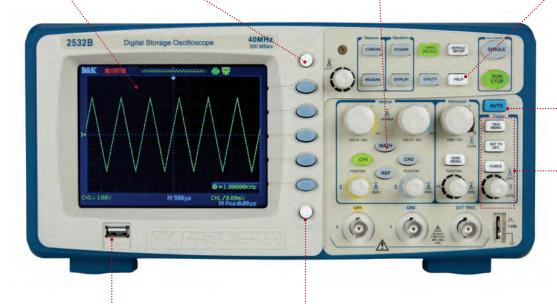
Configure the menu parameters and hide the menu with the push of a button to view your signal in full screen.

Waveform analysis with math and FFT

Analyze your signals with add, subtract, multiply, and divide functions. View the signal's frequency spectrum and perform harmonic distortion analysis.

Context sensitive help feature

While in help mode, push any button and a help window will pop up describing the functionality.



Auto setup

Vertical, horizontal, and trigger controls are automatically adjusted for fast signal display.

Advanced triggering

Isolate the signal with advanced triggering including pulse width and selectable video trigger.

USB device port

Connect your USB flash drive to conveniently update firmware and store/recall waveform data, setups, and screenshots.

Print button

Simply press the Print button to save a screenshot in bitmap format to a USB flash drive.

Rear panel





Security loop


Use the built-in security loop to secure your instrument to your location.

Communication

RS232 and USB ports enable remote PC control via EasyScope PC software.

The tools you need

PC Connectivity



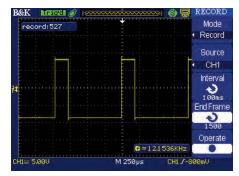
The included EasyScope software provides seamless integration between the oscilloscope and PC. Capture and transfer waveforms, screen images, setups and measurement results to a Windows PC via the USB host port on the back of the instrument. A USB device port on the front allows for quick and easy screen saving.

Powerful Measurement Functions



Display and measure the input signal's frequency spectrum. Select one of the 4 FFT windows: Rectangular, Hanning, Hamming, and Blackman. Use cursors to measure the spectral component's magnitude and frequency.

Waveform Recorder



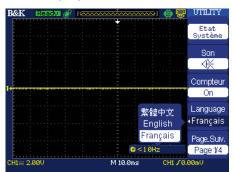
Monitor and analyze long-term signal behavior by recording data continuously over an extensive period of time and playing them back for post acquisition analysis. Data is recorded in a sequence of up to 2500 frames.

Large Internal Storage



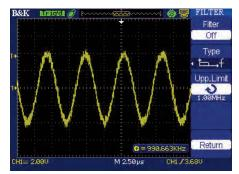
Minimize debug time by saving and recalling setups and waveforms from internal memory. Save and recall up to 20 different oscilloscope setups and 10 different waveforms.

Multi-Language Interface

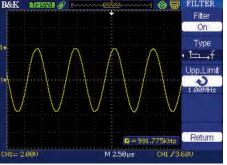


Operate the oscilloscope in a language you understand best with the built-in multi-language interface. Choose from English, Simplified Chinese, Traditional Chinese, Arabic, French, German, Russian, Spanish, Portuguese, Japanese, Korean, and Italian.

Digital Filtering



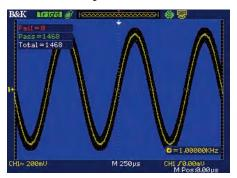
Noisy signal



Noisy signal with filter applied

Filter out unwanted signal components such as various types of noise with built-in digital filters. Choose from Low-Pass, High-Pass, Band-Pass, and Band-Stop filters.

Pass/Fail Testing



Generate user-defined pass/fail limits to quickly identify go/no go test results.

3 www.bkprecision.com

Specifications

Model	2530B	2532B
Performance Characteristic	CS	
Bandwidth	25 MHz	40 MHz
Real Time Sampling Rate	Single Channel: 500 MSa/s 2 Channels interleaved: 250 MSa/s (for timebase faster than 250 ns/div)	
Channels	2	
Rise time	<14 ns	<8.8 ns
Record Length	32,000 points when time base is 50 ns or 25 ns at maximum data depth (16,000 points for 50 s - 100 ns time base), 16,000 points for dual channel operation	
Vertical Resolution	8 bit	
Vertical Sensitivity	2 mV/div -10 V/div(1-2-5 order)	
DC Gain Accuracy	<±3.0%: 10 mV/div to 10 V/div in Fixed Gain Ranges <±4.0%: 2 mV/div ,5 mV/div and Variable Gain Ranges	
Maximum input voltage	400 V (DC+AC pk-pk, 1 M Ω input impedance, X10), CAT I	
Position Range	2 mV-100 mV: ±2 V 102 mV - 5 V: ±40 V	
Horizontal Scan Range	25 ns/DIV - 50 s/DIV Scan mode: 100 ms/DIV - 50 s/DIV (1 - 2.5 - 5 sequence)	10 ns/DIV - 50 s/DIV Scan mode: 100 ms/DIV - 50 s/DIV (1 - 2.5 - 5 sequence)
Timebase Accuracy	±100 ppm measured over 1ms interval	
Input Coupling	AC, DC, GND	
Input Impedance	1 MΩ±2% 16 pF±3 pF	
Vertical and Horizontal Zoom	Vertically or horizontally expand or compress a live or stopped waveform	
I/O interface	USB device port on front panel supports USB flash drives. RS-232 and USB port for connection to PC. Pass/Fail output.	
Acquisition Modes		
Sample	Display sample data only	
Peak Detect	Capture the maximum and minimum values of a signal	
Average	Waveform averaged, selectable from 4, 16, 32, 64, 128, 256	
Scan Mode	For time base settings 0.1 s/div - 50 s/div	
Trigger System		
Trigger Types	Edge, Pulse Width, Video*, Slope, Alternating *Support signal Formats: PAL/SECAM, NTSC	
	Trigger condition : odd field, even field, all lines, or line number	
Trigger Modes	Auto, Normal, Single	
Trigger Coupling	AC, DC, LF reject, HF reject	
Trigger Source	CH1, CH2, EXT, EXT/5, AC Line	
Pulse Width Trigger	Trigger Modes: (>,<,=) Positive Pulse Width, (>,<,=) Negative Pulse Width	
Slope Trigger	(>,<,=) Positive slope, (>,<,=) Negative slope Time: 20 ns -10 s	

Hardware Frequency Counte	er	
Reading Resolution	6 Bytes	
Accuracy	±0.01%	
Range	DC Couple, 10 Hz to 25 MHz	
Signal Types	All trigger signals (except pulse width trigger and video trigger)	
Waveform Math and Measur	e	
Math operation	Add, Subtract, Multiply, Divide, FFT	
FFT	Window mode: Hanning, Hamming, Blackman, Rectangular Sampling points: 1024	
Measure	Amplitude, Average, Base, Burst Width, Cyclic RMS, + Duty Cycle, - Duty Cycle, Fall Time, Frequency, Max, Mean Min, Rise Overshoot, Fall Overshoot, Rise Preshoot, Fall Preshoot, Peak-Peak, Period, Phase, Rise Time, RMS, Top, + Width, - Width, plus 8 advanced parameters for edge to edge timing measurements	
Display System		
Display	5.7 in. Color TFT, 320 x 240 resolution, 64K color	
Display Contrast (Typical state)	150:1	
Backlight Intensity (Typical state)	300 cd/m ²	
Display Area	8 x 12 div	
Display Mode	Dots, Vector	
Persistence	Off, 1 sec, 2 sec, 5 sec, Infinite	
Menu Display Timer	2 sec, 5 sec, 10 sec, 20 sec, Infinite	
Screen-Saver	Off, 1 min, 2 min, 5 min, 10 min, 15 min, 30 min, 1 hour, 2 hour, 5 hour	
Waveform interpolation	Sin(x)/x, Linear	
Display Color Mode	Normal , Invert	
Power Requirements	100-240 VAC, CAT II, 50 VA max, 45 Hz to 440 Hz	
Environment		
Temperature	Operating: 50° F to 104 °F (10 °C to 40 °C) Not operating: -4 °F to 140 °F (-20 °C to 60 °C)	
Humidity	Operating: 85% RH, 104 °F (40 °C) Not operating: 85% RH, 149 °F (65 °C)	
Altitude	Operating: 9,842 ft (3,000 m) Not operating: 50,085 ft (15,266 m)	
General		
Dimension (WxHxD)	12 x 6.3 x 5.2 inches (305 x 160 x 133 mm)	
Weight	5 lbs. (2.3 kg)	
	Warranty	
2530B	One Year	
2532B	Three Years	
	al, 10:1 Probe Set (2 pieces), Power Cord, USB Interface Cable, Software Installation Disk	

www.bkprecision.com v092011