
7020 7020-D

Digital I/O Cards 40 Inputs, 40 Outputs



The Model 7020 and 7020-D Digital I/O Interface Cards provide high-density digital input/output capabilities in an easy-to-control form. The 7020 and 7020-D both have 40 independent inputs and 40 independent outputs, so they're well-suited for monitoring and controlling large automated test applications compactly and cost-effectively. The 7020 provides a 96-pin mass terminated connector. The 7020-D has two heavy duty 50-pin D-sub connectors at the ends of short cables. The D-sub connector version is designed for industrial/production applications where repeated connects/ disconnects with external cables are required.

- 80-bit control 40 in/40 out
- Input and output protection
- Use internal 5.3V power supply or external power supply

Ordering Information

7020	Digital I/O Card with 96-pin Mass Terminated
7020-D	Connector Board Digital I/O Card with D-sub Connectors

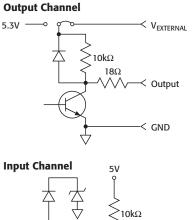
Accessories Supplied

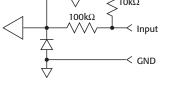
With 7020: 7011-KIT-R 96-pin Female Connector Kit

Use with 7001 and 7002 switch mainframes

1.888.KEITHLEY (U.S. only)		
	7	020-D-3Y-E
	7	020-3Y-EW

www.keithley.com





ACCESSORIES AVAILABLE

FOR 7020		
7011-KIT-R	96-pin Female Connector Kit	
7020-MTC-2	96-pin Mass Terminated Cable, Female to Female, 2m	
7011-MTR	96-pin Male Connector Kit	
FOR 7020-D	1	
7020-DT	Extra Connector Board	
SERVICES AVAILABLE		

7020-3Y-EW	1-year factory warranty extended to 3 years from date of shipment
7020-D-3Y-EW	1-year factory warranty extended to 3 years from date of shipment

CONNECTOR:

- 7020: 96-pin male DIN connector.7020-D: Cables with 50-pin male and female D-sub connectors.
- 7020-DT: Mass terminated card with D-sub connectors. DIGITAL I/O CAPABILITY: 40 independent inputs. 40 indepen-
- dent outputs.

OUTPUT SPECIFICATIONS:

- CONFIGURATION: 40 open-collector drivers with factory installed 10k Ω pull-up resistors. Pull-up resistors can be removed when driving external pull-up devices. Each driver has an internal flyback diode.
- PULL UP VOLTAGE: 5.3V internally supplied, external connection provided for user supplied voltage 25V max. Removal of internal jumper allows use of two different pull-up voltages.
- MAXIMUM SINK CURRENT: Per Channel: 65mA. Per Bank (8 bits): 500mA. Per Card: 1A.
- CURRENT LIMIT: Positive Temperature Coefficient circuit protector in series with each output. Output protection resistance $< 18\Omega$.
- COLLECTOR-EMITTER SATURATION VOLTAGE: <0.75V @ 1mA. <1V @ 65mA.

INPUT SPECIFICATIONS:

CONFIGURATION: 40 inputs with internal 10kΩ pull-up resistors. CHARACTERISTICS:

ARACTERISTICS:	
Input logic low voltage:	0.8 V max.
Input logic high voltage:	2 V min.
Input logic low current:	-600 µA max.

input logic low current:	$-600 \mu\text{A} \text{ max}. @ 0V$			
Input logic high current:	50 µA max. @ 5V			
MAXIMUM VOLTAGE LEVEL: 42V peak.				



KEITHL